OEM Pressure Transducer

The Model 209 pressure transducer is designed for Industrial and OEM customers who require high performance, reliability and versatility at an affordable price. It offers exceptional ±0.25% FS accuracy with pressure ranges from 1 PSI up to 10,000 PSI to meet a multitude of demanding applications. The 209 features all stainless steel wetted materials and offers many pressure and electrical connections to satisfy challenging installation requirements. The 209 features a patented overpressure stop to protect the sensor against unexpected spikes or in high pulsation applications.

True Low Range Sensor

The Model 209's capacitive transducer is designed for industrial applications with demanding price and performance requirements. The Model 209 offers exceptional reliability in typical industrial grade environments. The true low range sensor design offers high performance with no additional amplification required to meet range requirements down to 1 PSI.

Flexibility for Many Applications

The 209 transducer offers many pressure and electrical fittings covering many installation configurations. It minimizes additional engineering time to accommodate the sensor, allowing for earlier project completion and quicker time to market.

Robust Design & Construction for Reliable Service

The Model 209 is designed and built to withstand demanding applications. The industrial construction, with optional positive overpressure stop, enables the sensor to withstand overpressure conditions up to 16X the rated range.



- Rugged For Demanding Applications
- Full Span Ranges Down to 1 PSI
- Highly Configurable Design

Model 209 Features:

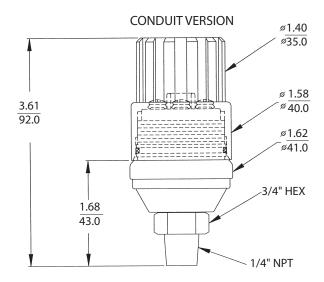
- High Overpressure Option Available on Select Ranges
- Operates Over a Wide Temperature Band
- Compatible w/ a Variety of Gases & Liquids
- Operates on Low Cost Unregulated DC Power
- Suitable For High Shock & Vibration Applications
- No Seals or O-Rings to Cause Leakage
- No Brazed Joints Susceptible to Corrosion Problems
- CE & RoHS Compliant

Applications:

- Industrial OEM Equipment
- Hydraulic Systems
- Compressor Control
- HVAC/R Equipment
- Industrial Engines

OEM Pressure Transducer

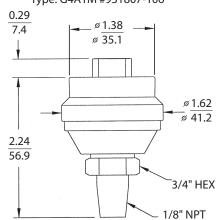
DIMENSIONS

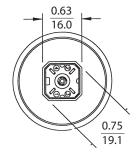


OPTIONAL HIRSCHMANN CONNECTOR Type: G4A1M #931807-106

in.

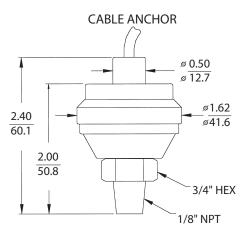
mm



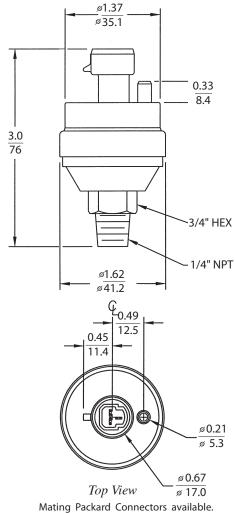


Top View

Mating Hirschmann Connector G4WIF available. See table below to order.



OPTIONAL 3-Pin PACKARD CONNECTOR Type: P2S Series 150



Mating Packard Connectors available See table below to order.

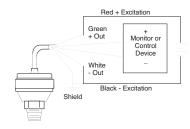
OEM Pressure Transducer

WIRING

CABLE ANCHOR

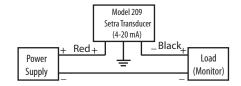
Voltage Output

The Model 209 voltage output is a 3-wire circuit. If the 209 is supplied with 2 feet of cable, the electrical connection is as follows:

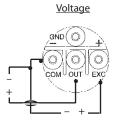


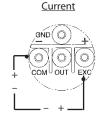
Current Output

The Model 209 True 2-wire device. If the 209 is supplied with 2 feet of cable, the electrical connection is as follows:

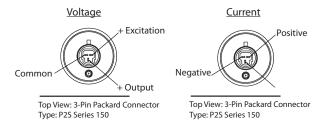


CONDUIT VERSION

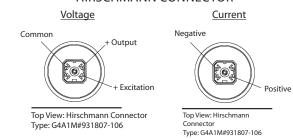




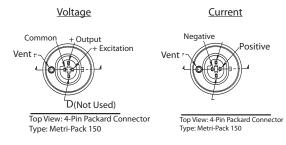
3-PIN PACKARD CONNECTOR



HIRSCHMANN CONNECTOR



4-PIN PACKARD CONNECTOR



OEM Pressure Transducer

ORDERING INFORMATION

Model	Range Code			Pressure Type Pressure Fitting		ure Fitting	Output ⁶		Elec. Termination		Options			
2091 = Model 209	Range Code	PSI	Range Code	PSI	G	Gauge	2M	1/4" NPT Male	11	4-20 mA	XX	Cable length in feet	Н	High Overpressure Capability
	001P	0 to 1	500P	0 to 500	С	Compound	J7	7/16" SAE Male	24	0.5 to 5.5 VDC	P1	Packard (3-Pin) ²		(Only available on 25 PSI up to 1500 PSI
	002P	0 to 2	10CP	0 to 1,000	S	Sealed ¹	1M	1/8" NPT Male	27	1 to 5 VDC	P3	Packard (4-Pin) ³		Pressure Ranges)
	005P	0 to 5	15CP	0 to 1,500	V	Vacuum	L4	1/4 Female SAE Internal 7/16-20 w/ Schrader Pin	28	1 to 6 VDC	H2	Hirschmann, ("Mini") ⁴		
	010P	0 to 10	20CP	0 to 2,000			G45	1/2" A Male	45	0.5 to 4.5 VDC	A1	Terminal Block w/		
	025P	0 to 25	30CP	0 to 3,000			P1	1/8" NPT Female				Conduit Cover		

Bulkhead (Available

on Ranges > 50 PSI)

Ordering Example: 2091001PG2M1102 = Model 209, 0 to 1 PSI Range, Gauge Pressure, 14" NPT Male Fitting, 4 to 20 mA Output, 2 ft. Cable.

ACCESSORIES

577	3-Pin Mating Packard Kit					
581	Cable Assembly - Packard, 3-pin (3 ft.)					
582	Cable Assembly - Packard, 3-pin (6 ft.)					
590	Mating Hirschmann Kit					
857	4-Pin Mating Packard Kit					

050P

100P

200P

250P

0 to 50

0 to 100

0 to 200

0 to 250

50CP

10KP

Z01P

0 to 5,000

0 to 10,000

0 to -14.7 PSI

PROOF PRESSURE

	Stan	dard	Option			
Full Scale Range (PSI)	Proof Pressure (PSI)	Burst Pressure (PSI)	High Proof Pressure (PSI)	High Burst Pressure (PSI)		
1	2	250	N/A	N/A		
2	4	250	N/A	N/A		
5	10	250	N/A	N/A		
10	20	500	N/A	N/A		
25	50	500	N/A	N/A		
50	100	750	800	5,000		
100	200	1,000	1,000	5,000		
200	400	2,000	1,500	5,000		
250	500	2,000	2,000	8,000		
500	1,000	3,000	2,500	10,000		
1,000	2,000	5,000	4,000	10,000		
1,500	2,500	6,000	5,000	12,000		
2,000	3,000	6,500	N/A	N/A		
3,000	4,500	7,500	N/A	N/A		
5,000	7,500	10,000	N/A	N/A		
10,000	12,500	20,000	N/A	N/A		
-14.7 (Vacuum)	10	15	N/A	N/A		

GENERAL SPECIFICATIONS

Performance Data		Environmental Data				
Accuracy RSS¹ (at constant temp)	±0.25% FS	Operating ³ Temperature °F (°C)	-40 to + 185 (-40 to +85)			
Non-Linearity, BFSL	±0.22% FS	Storage Temperature °F (°C)	-40 to + 185 (-40 to +85)			
Hysteresis	0.10% FS	Shock ³	200g operating			
Non-Repeatability	0.05% FS	Acceleration	10 g Maximum ^s			
Thermal Effects		Shock ³	200g Operating			
Compensated Range °F (°C)	-4 to +176 (-20 to +80)	Vibration ⁴	20g			
Zero Shift %FS/100°F (%FS/50°C)	±2.0 (±1.8)	Environmental Protection	Weather Resistant			
Span Shift %FS/100°F (%FS/50°C)	±1.5 (±1.3)	Electrical Data (Voltage)				
Warm-up Shift	0.1% FS Total	Circuit	3-Wire (COM, OUT, EXC)			
Response Time	5 milliseconds	Excitation	9 to 30 VDC			
Long Term Stability	0.5% FS/1 YR	Output ⁶	0.5 to 5.5 VDC ⁷			
Pressure Media		Output Impedance 10 ohms				
Liquids and gases compatible with 17	7-4 PH Stainless Steel. ²	Electrical Data (Current)				
Physical Description		Circuit	2-Wire			
Case	Stainless Steel & Valox	Output ⁸	4 to 20mA ⁹			
Wetted Material	17-4 PH Stainless Steel	External Load	0 to 800 ohms			
Electrical Connection	2 ft. multiconductor cable	Minimum supply voltage (VDC)	9+ 0.02 x (Resistance of receiver plus line)			
Pressure Fitting ⁵	1/4" - 18 NPT external, 17-4 PH Stainless Steel	Maximum supply voltage (VDC)	30+ 0.004 x (Resistance of receiver plus line).			
Vent Through cable		¹ RSS of Non-Linearity, Hysteresis, and Non-Repeatability. ² Note: Hydrogen not recommended for use with 17-4 PH Stainless Steel.				
Weight (approx.)	2.3 ounces (65 grams)	2 Mil-Std. 202, Method 213B, Cond. C Mil-Std. 202, Method 219, Gond. C See ordering information for other fittings available (minimum quantities apply). Calibrated into a 50K ohm load, operable into a 5000 ohm load or greater. Zero output factory set to within ±50mV. Span (Full Scale) output factory set to within ±50mV. Calibrated at factory with a 24 VDC (loop supply voltage and a 250 ohm load. Zero output factory set to within ±10 fmA. Span (Full Scale) output factory set to within ±0.16mA. Specifications subject to change without notice.				

¹Sealed version available on 200 PSI ranges and above.

²Order Setra Part #577 for Mating Connector.

³ Order Setra Part #857 for Mating Connector. ⁴ Order Setra Part #590 for Mating Connector. ⁵ Only available for pressure ranges below 25 PSI. ⁶ Consult factory for other output options.